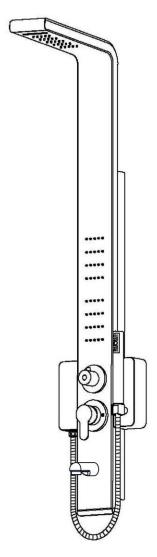
IPER©ERAMICA wellness

www.iperceramica.it

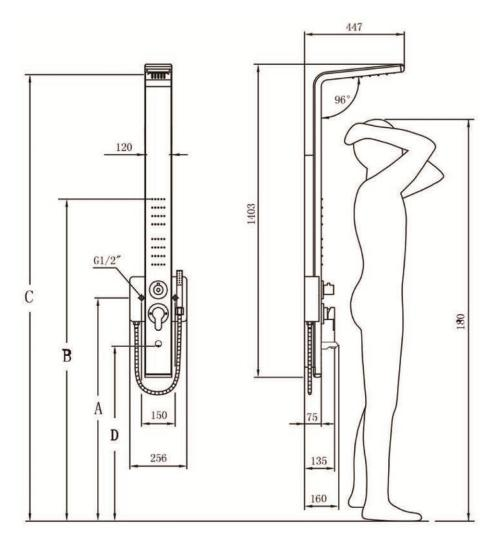
This product has been imported by Bayker Italia S.p.A Via Ghiarola Nuova, 85/87 41042 Fiorano Modenese (MO) Italy



GLORIA-T s/s Shower Panel



Installation Guide

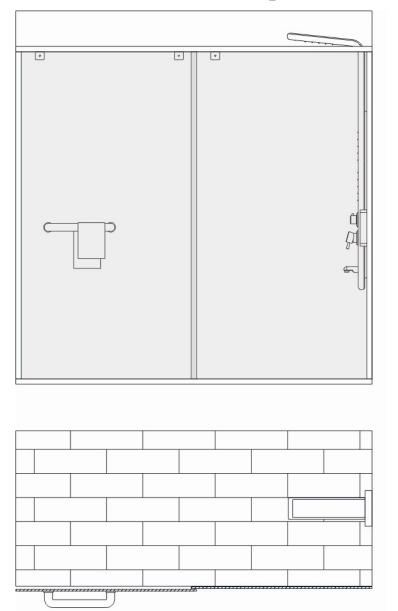


Technical Information

Recommended pressure:2-5kgs/cm²
Minimum pressure:1kg/cm²=0.97atmospheres=0.981bar
Maximum pressure:6kgs/cm²=7.26 atmospheres=7.36bar

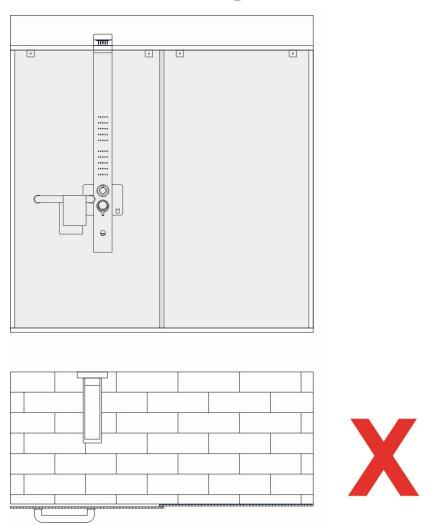
Unit:cm С User Height A В

CORRECT Installation position





WRONG Installation position

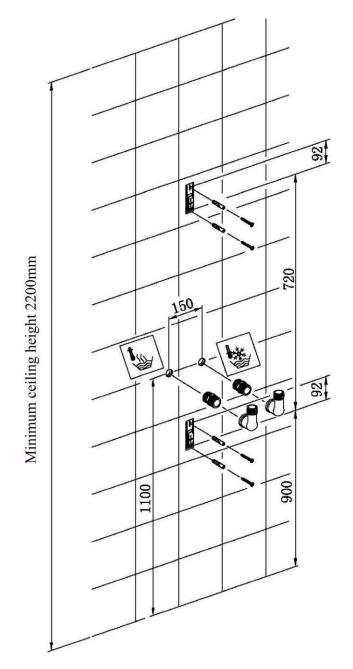


ATTENTION:

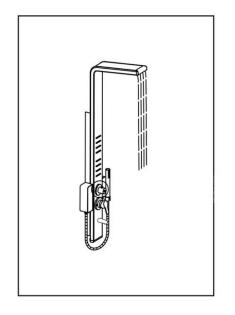
Do not install the Shower Panel with water jets in front of a shower enclosure door.

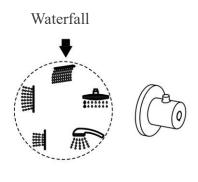
For a correct installation, please install the Shower Panel perpendicularly to the shower door to avoid water spills.

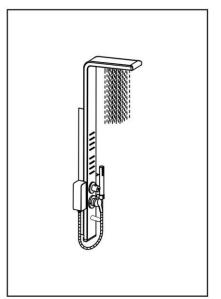
Installation Instruction



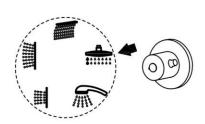
Instructions For Use

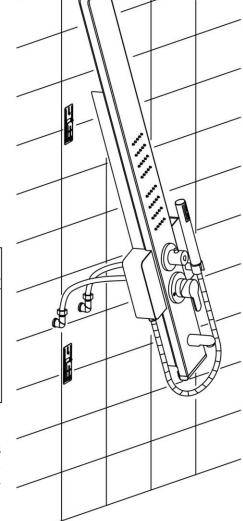








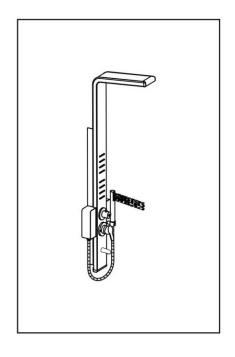


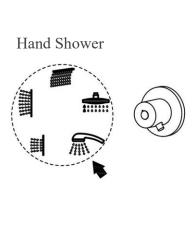


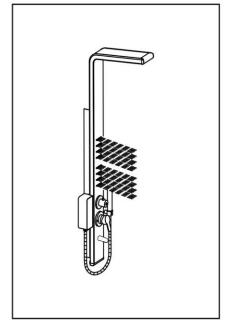
Maintenance

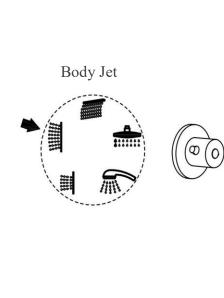
If the power of the iets lose strength overtime, disassemble and clean the filters.

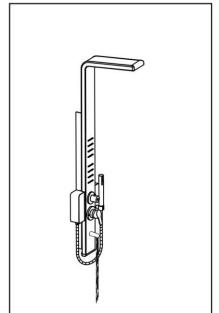
filter

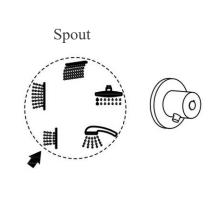


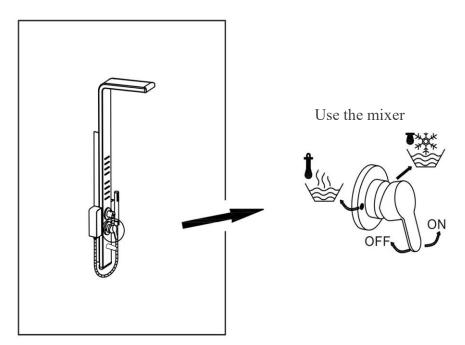












Care and Maintenance

Washing body with clean water and wipe with soft cotton cloth.



Not washing body with cleaning powder, chemical, brushes and cloth with rough surface.



Not washing body with acidic detergent.



Not pulling the shower hose forcibly in order to avoid the hose cracks.

